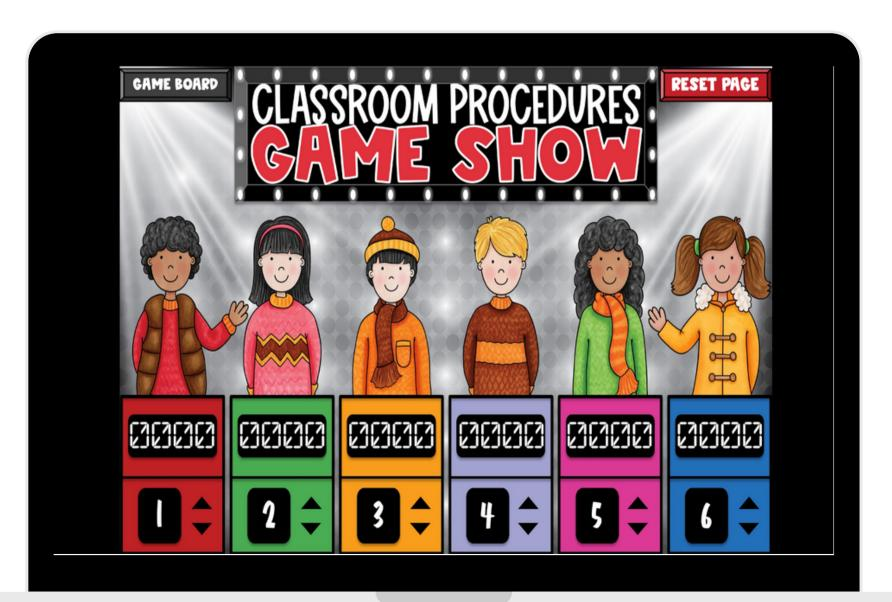




The scoreboard works ONLY in the PowerPoint version. Google Slides, unfortunately, does not have the same capabilities so you will need to track the scores on that version.



## INTERACTIVE GAMEBOARD

The point values only disappear after used on the Powerpoint version. Google Slides, unfortunately, does not have the same capabilities so you will need to keep track with the included question tracker.



EDITABLE QUESTIONS OR PREFILLED

### Comes with a prefilled version with questions or use the editable version and change the questions!



## BONUS PROCEDURES CHECKLIST

### Use the checklist to make sure to cover all necessary procedures for your classroom. Once they learn some, you could even edit and change out the questions with new ones and play again.

### CLASSROOM PROCEDURES TO TEACH

#### GENERAL CLASSROOM PROCEDURES Silent reading time

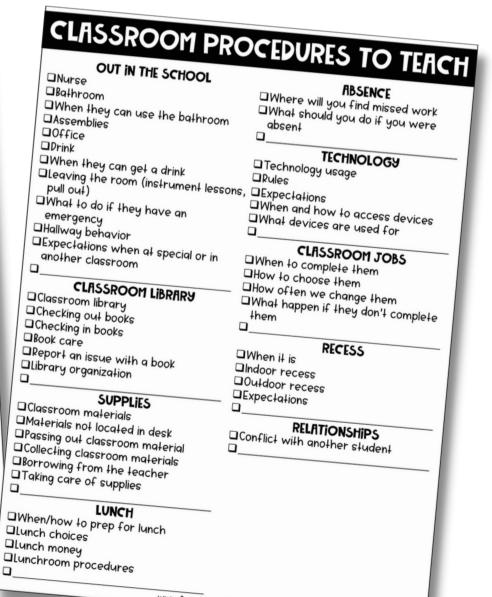
□Sharpening pencils Lining up Entering the classroom Leaving the classroom Drills (Fire, Intruder, Weather) Arrival procedures Dismissal procedures Unpacking Phone rings □Knock af the door Questions □Hand signals (1:Bathroom, 2: Drink, etc) Quiet the class/attention getter Lost items Consequences Feel sick □Emergencies When they can get out of their seat When they can come up to your desk When they can visit their lockers or backpacks □Substitute expectations □Flexible seating Snacks

#### DURING CLASS

Supplies needed and how to access □Morning/start of class routine End of day/class routine DExpectations during instruction time Asking for help/question Transilions □Working in pairs Working in group Working independently □Working at centers □Turn & Talk www.funin51hgrade.com □Participation

□Collecting papers □Clean up after an activity □Guests □Noise levels for different activities When and how to access different areas of the room WORK TIME □Name on paper Headings for work Early finishers When/how furn in classwork What to do with unfinished work What to do if struggling with an assignment Late work How to check work before handing in SMALL GROUPS What teachers should see/hear during small group What to bring to small group What to do while teacher is in small group What to do if they have a question during small groups What to do if they need help during small group HOMEWORK

When/how to turn in homework How they find out the homework What to do if they don't have homework



www.funin5thgrade.com

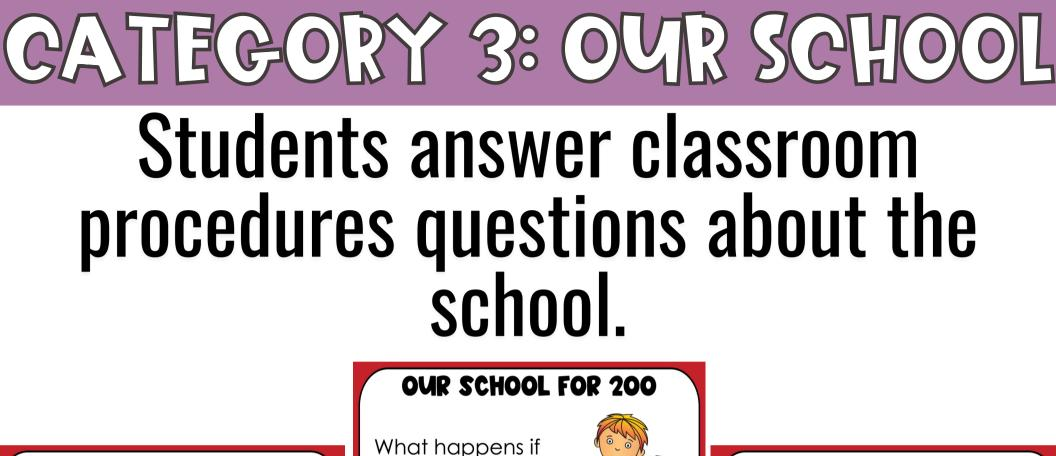
## CATEGORY 1: YOYR WORK Students answer classroom procedures questions about their work in the classroom.





# Students answer classroom procedures questions about the classroom.





the school or

SCOREBOARD

ANSWER

#### OUR SCHOOL FOR 100

Name 2 things you should do at an assembly to show respect for the presenter.

ANSWER GAME BOARD

SCOREBOARD



GAME BOARD

#### **OUR SCHOOL FOR 300**



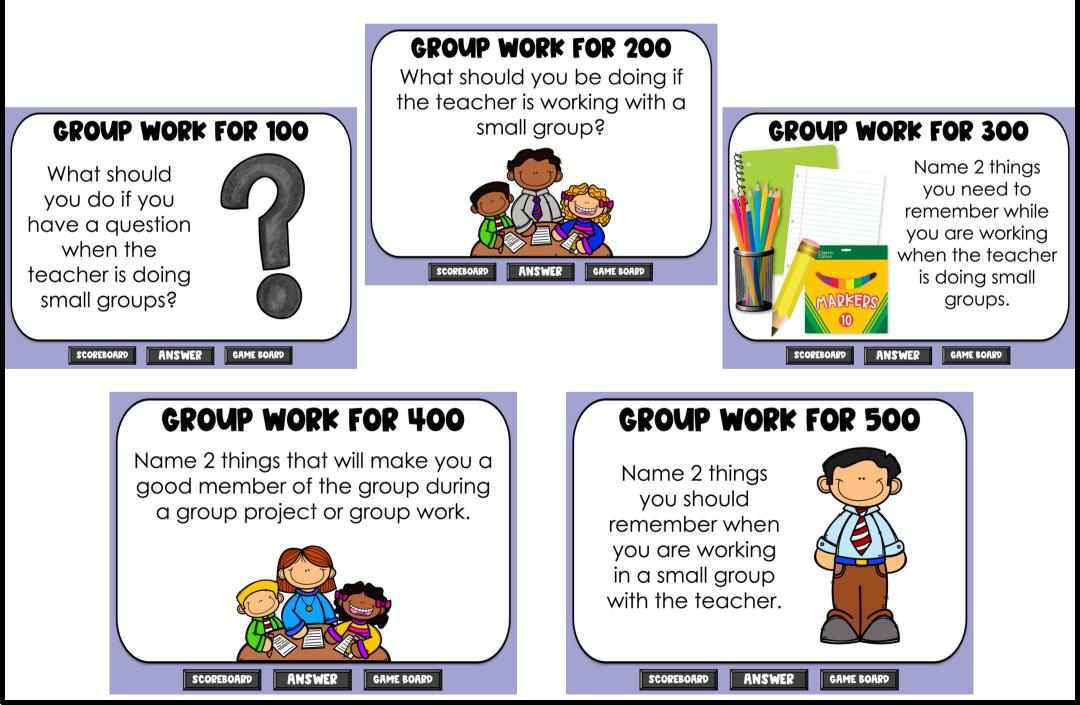
Name 2 ways you could be responsible and respectful in the lunchroom.

OUR SCHOOL FOR 400 How should ( you respond if you hear the fire alarm? SCOREBOARD ANSWER GAME BOARD



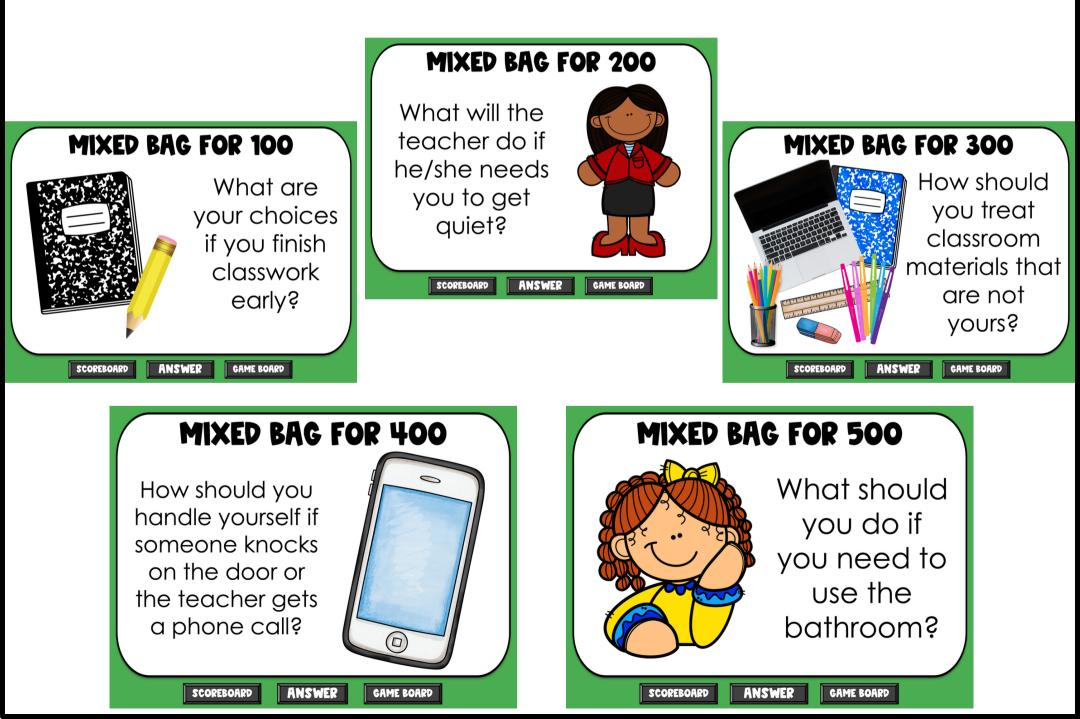


# Students answer classroom procedures questions about group work in the classroom.





# Students are given a variety of questions from all of the other categories.



## ANSWER SLIDES BUILT IN

# Write your own answers into the slideshow or just discuss as you go.




# TROUBS

✓ POWERPOINT + GOOGLE SLIDES™
✓ INTERACTIVE & LINKED FOR EASY GAMEPLAY
✓ ANSWER KEY BUILT INTO GAME
✓ ENGAGING AND SUPER FUN
✓ ENGAGING FKEY CONTENT AND SKILLS
✓ TEACHER MANUAL
✓ EMAIL SUPPORT

### STUDENTS WILL BE BEGGING TO PLAY!





### YOUR WORK FOR 500

What will appen if you do not turn in classwork or



# GAME BOARD

homework?

OUR SCHOOL FOR 400 w should M

respond rou hear he fire larm?

> SCOREBOARD MIXED BAG FOR 400

How should you andle yourself if omeone knocks on the door or the teacher gets a phone call?



CAME BOARD

## **JUST OPEN THE GAME AND PLAY! PERFECT FOR WHOLE GROUP OR STATION WORK!**

 $\star$   $\star$   $\star$   $\star$ **"WE HAVE HAD SO MUCH FUN USING THIS GAME** SHOW FORMAT TO REVIEW CLASSROOM **EXPECTATIONS AND PROCEDURES! I HAVE EVEN** PULLED IT OUT AGAIN AFTER LONG BREAKS OUT OF SCHOOL TO REVIEW THE RULES & PROCEDURES."

"I WAS VERY IMPRESSED WITH THE EASE OF THIS FILE. I WAS ABLE TO GO IN A CUSTOMIZE THE QUESTIONS AND ANSWERS TO FIT MY SCHOOL AND CLASSROOM. THANK YOU FOR MAKING SETTING THE EXPECTATIONS IN THE **CLASSROOM EASY AND FUN."**